

Electronic Invoicing with BMW AG:

In any case, access to the B2B portal is required to send invoices electronically with BMW AG.

The following BMW companies can currently receive electronic invoices:

BMW AG (A1)

BMW UK Manf. Ltd. (MU)

BMW Hams Hall Motoren GmbH (U0)

BMW Motoren GmbH (C5)

Rolls Royce Motor Cars Limited (LG)

BMW Fahrzeugtechnik GmbH (B7)

BMW Österreich Holding GmbH (S5)

BMW Bank GmbH (B1)

BMW Mobility Development Center s.r.o. (RK)

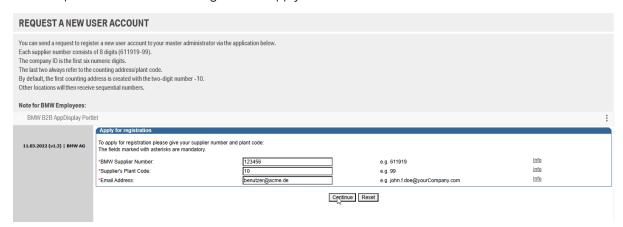
BMW Manufact. Hungary Kft (UH)

BMW SLP S.A. de C.V. (LY)

Rolls-Royce Motor Cars GmbH (FE)

Access to the B2B portal (if not yet available)

Go to https://b2b.bmw.com/ -> Register -> "Apply For Admission"



If a Master Admin has already been created, you will be registered as a "normal" user



After the MasterAdmin has confirmed your request, you have access to the B2B portal.

If no Master Admin has been set yet, you will receive the following message:



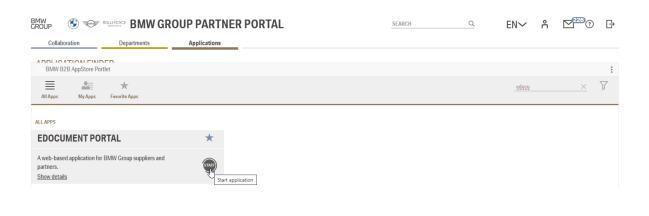
In this case, please send an email to einvoicing-platform@bmwgroup.com.

Subject: Your supplier number — Master Admin request

We will then get back to you as soon as possible.

Start the eDocument portal:

If you are successfully logged in to the B2B portal, start the eDocument Portal via "Applications"



You now have the following options for sending invoices electronically:

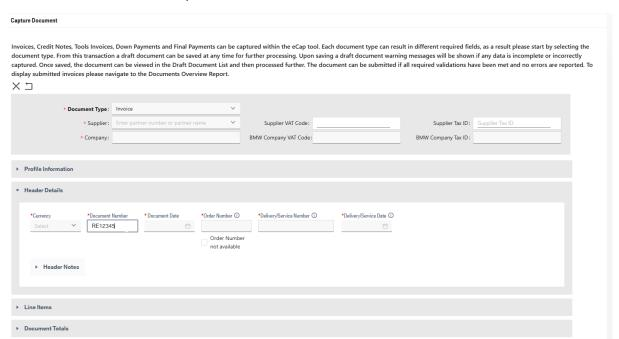
Option 1 — "eCap":

In the eDocument Portal, you can immediately use manual elnvoicing via eCap. Invoices are entered manually using the input mask and transferred to BMW.

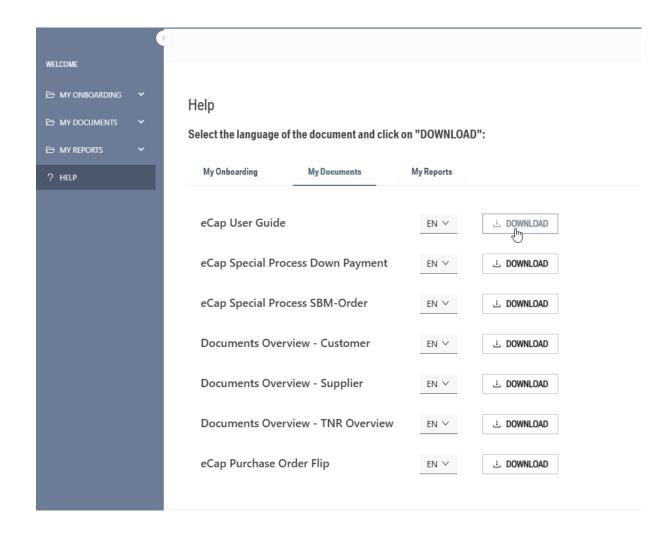
Start eCap via eCap -> "Capture Document"



You will then be taken to the input screen and can enter an invoice:



Detailed instructions can be found in the "Help" section.



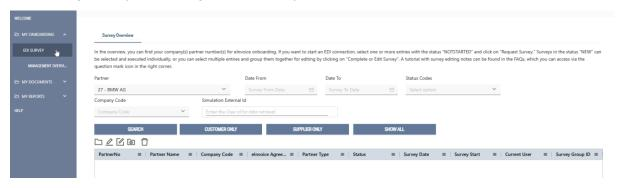
Option 2 — "Dispatch via EDI":

In addition to eCap, invoices can be sent in ZUGFeRD, XRechnung or VDA formats.

Guidelines and further information can be found here -> https://www.einvoicing.bmwgroup.com/de/document-transfer.html

If you want to use EDI an onboarding via our service provider QUIBIQ is required

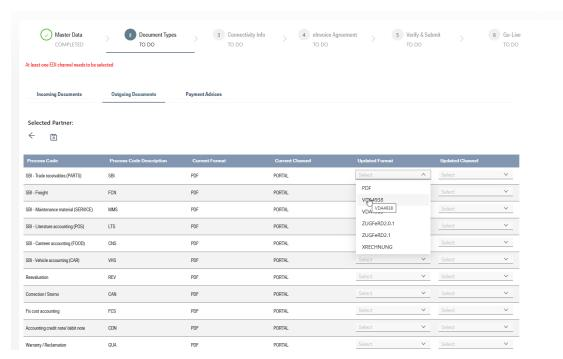
To do this, go to "My Onboarding" -> "EDI Survey"



Your partner number and available booking circles are shown in an overview.

Please only complete the survey for booking groups with whom you also do business.

You can define the format and channel for incoming and outgoing financial documents.



Detailed instructions can also be found in the "help" section.

Note:

If you want to send invoices in VDA, be sure to use the correct qualifier and identifier:

Identifier = BMWTP supplier number/ Qualifier ZZ or ZZZ

UNB+UNOC:3+BMWTPSupplier number:zzz+bmwgroupa1:zzz+ 161130:1250 +100000023

2+++++1'

The survey is transferred to our service provider QUBIQ via "Verify & Submit".

	TO DO	TO DO TO DO TO DO TO DO
t not downloaded		
& Submit		
ategories have the statu	us	pories. Please click on "VERIFY SURVEY COMPLETION" to view the status. If the fterwards, the elnvoicing will be set up for you.
laster Data:	COMPLETED	
ocument Types:	то до	At least one EDI channel needs to be selected
onnectivity Info:	то до	At least one EDI channel needs to be selected Missing Technical Contact
nvoice Agreement:	то ро	Agreement not downloaded Agreement not occepted
	VERIFY SURVEY COMPLETION	N L

Within the next 1-2 days, QUIBQ will send you an "invite link" to their landing page.

This is followed by the technical setup (certificate exchange, smoke test, etc.) and the final "Go Live".

The link is sent to the technical contact (connectivity information - technical contact details)

The "Go Live" will also be confirmed via email — after that, the onboarding is complete.

Further links:

BWM elnvoicing home page https://www.einvoicing.bmwgroup.com/en.html

AP Academy https://b2b.bmw.com/group/b2b/ap-academy1 (only via B2B portal)

QUIBIQ GMBH https://www.quibiq.de/

Contact if you have any questions: einvoicing-platform@bmwgroup.com

Please always include your supplier number in the subject line.